SESSION #6


PUTTING IT ALL TOGETHER:

COMPOSITION

VISUAL DESIGN BASICS

COURSE REVIEW

- SESSION #1
 - SEEING LIKE A CAMERA
- SESSION #2
 - LIGHT
- SESSION #3
 - SHAPE AND LINE
- SESSION #4
 - TEXTURE AND PERSPECTIVE (FORM)
- SESSION #5
 - DOMINANCE, BALANCE, PROPORTION AND RHYTHM





QUESTION?

WHAT IS THE DIFFERENCE BETWEEN
TAKING A PICTURE AND
MAKING A PHOTOGRAPH?

TIME!

GEORGE EASTMAN

"Light makes photography. Embrace light. Admire it. Love it. But above all, know light. Know it for all you are worth, and you will know the key to photography."



https://visualwilderness.com/fieldwork/understanding-light-to-create-impact-in-flower-photography

PUTTING IT ALL TOGETHER

FREEMAN PATTERSON

THE WORLD AROUND YOU: A VISUAL DESIGN WORKSHOP

"...although a picture is always more than the sum of its parts, the parts are extremely important to the success of the whole. Think about a big project – building a house, for example."


















TAKE HOME MESSAGE

TO MAKE A GOOD PHOTOGRAPH, ALL YOU NEED IS AN INTERESTING SUBJECT, ILLUMINATED BY THE BEST LIGHT, AND A GOOD WORKING KNOWLEDGE OF YOUR CAMERA AND VISUAL DESIGN.

THEN, TAKE YOUR TIME PUTTING THE PICTURE ELEMENTS TOGETHER WITHIN THE PICTURE FRAME IN A WAY THAT TELLS THE STORY YOU WISH TO TELL.

PHOTOGRAPHY PEARLS

- "A good photograph is one that communicates a fact, touches the heart and leaves the viewer a changed person for having seen it. It is, in a word, effective."
 - Irving Penn
- "To me, photography is an art of observation. It's about finding something interesting in an ordinary place... I've found it has little to do with the things you see and everything to do with the way you see them."
 - Elliott Erwitt
- "If you want to be a better photographer, stand in front of more interesting stuff."
 - Jim Richardson

PHOTOGRAPHY PEARLS

- "Great photography is about depth of feeling, not depth of field."
 - Peter Adams
- "What do we feel when we look at a good photograph? We just want to be there, right at the exact moment that photo taken!"
 - Mehmet Murat Ildan
- "The art of photography is all about directing the attention of the viewer."
 - Steven Pinker
- "Contrast is what makes photography interesting."
 - Conrad Hall

PHOTOGRAPHY PEARLS

- "Seeing is not enough; you have to feel what you photograph" Andre Kertesz
- "Don't shoot what it looks like. Shoot what it feels like."
 - -David Alan Harvey
- "There are no rules for good photographs, there are only good photographs." -Ansel Adams
- "Photography has no rules, it is not a sport. It is the result which counts, no matter how it is achieved." -Bill Brandt

COMPOSITION

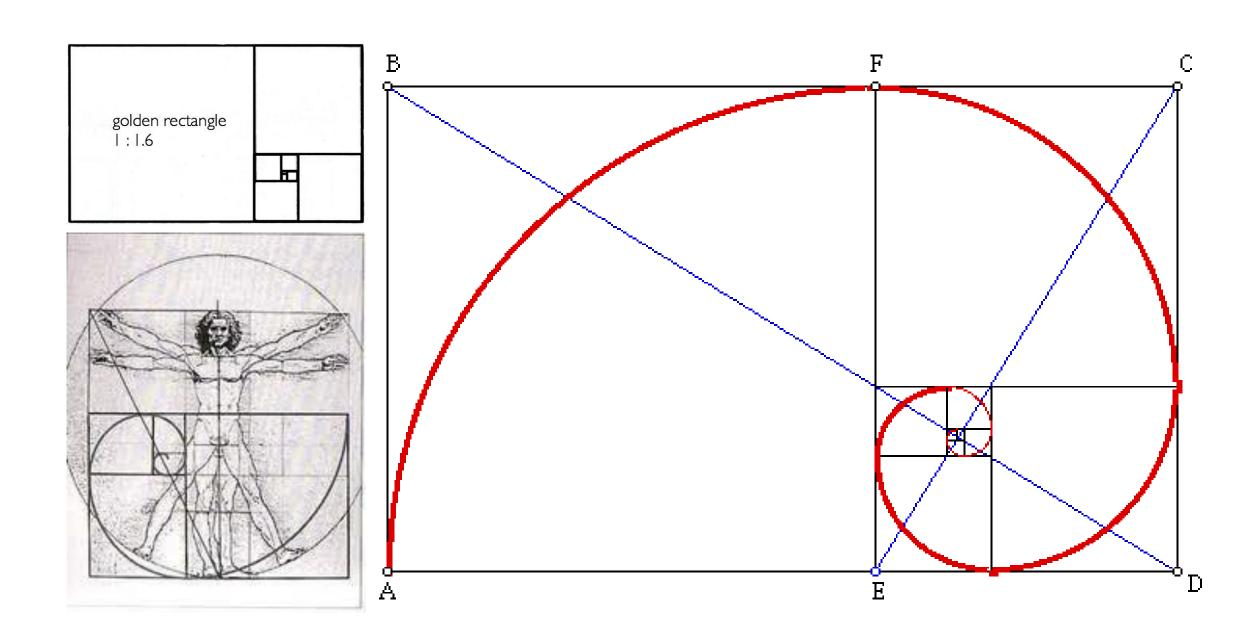
AESTHETICS: THE NATURE OF BEAUTY & TASTE

- THE WORD COMES FROM AN EARLY GREEK TERM MEANING "I PERCIEVE, FEEL, SENSE".
- AESTHETICS HAS COME TO MEAN THE STUDY OF BEAUTY AND TASTE.
- WHAT ARE COMMONLY REFERRED TO AS THE "RULES OF COMPOSITION" ARE AN EXTENSION OF IDEAS THAT ORIGINATED IN ANCIENT TIMES AS TO WHAT IS BEAUTIFUL.



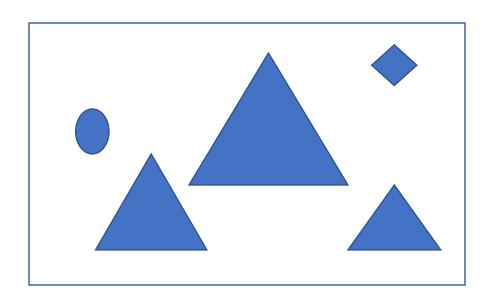
469-399 BCE 427-348 BCE

341-270 BCE



COMPOSITION: TOOLS NOT RULES

PHOTOGRAPHIC COMPOSITION IS SIMPLY THE ARRANGEMENT OF ELEMENTS WITHIN THE PICTURE FRAME.



COMPOSITION: STEP ONE

"AS PHOTOGRAPHERS, WE NEED A CLEAR VISION OF THE IMAGE WE WANT TO CAPTURE OR ENHANCE/CREATE IN THE DIGITAL DARKROOM. A CLEAR VISION HELPS US "CUT THE CLUTTER," WHICH IS IMPORTANT IN PHOTOGRAPHY."

RICK SAMMON

THINK ABOUT WHAT STORY YOU WANT TO TELL

COMPOSITION: STEP TWO

ONCE YOU HAVE DECIDED ON YOUR STORY, SETTING THE EXPOSURE, SHUTTER SPEED, AND FOCUS WILL NATURALLY FOLLOW. YOUR REAL JOB NOW IS TO THE ARRANGE THE ELEMENTS IN THE FRAME (COMPOSE) TO MOST EFFECTIVELY SUPPORT THE NARRATIVE.

COMPOSITION: 10 SUGGESTIONS

- 1. FILL THE FRAME
- 2. UTILIZE FOREGROUND INTEREST TO CREATE DEPTH
- 3. FRAME THE MAIN SUBJECT
- 4. THINK IN THRIDS
- 5. ODD NUMBERS CAUSE TENSION

COMPOSITION: 10 SUGGESTIONS

- 6. USE LEADING LINES TO DIRECT THE VIEWER'S EYE
- 7. USE DIAGONAL LINES FOR ENERGY
- 8. USE HORIZONTAL AND VERTICAL LINES FOR STABILITY
- 9. CURVED LINES ARE SENSUAL
- 10. BALANCE THE ELEMENTS IN THE FRAME

A BONUS


ELIMINATE DISTRACTIONS



FILLING THE FRAME

FILLING THE FRAME





FOREGROUND INTEREST

FOREGROUND INTEREST





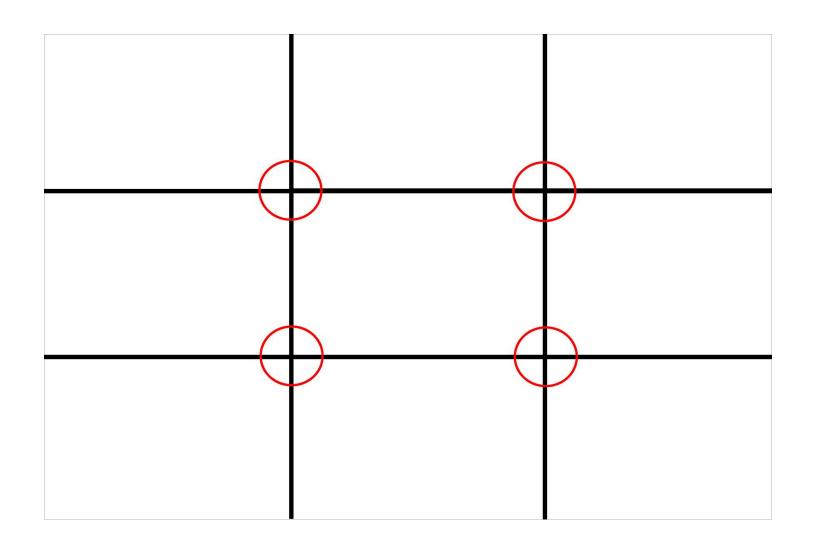
FRAMING

FRAMING




FRAMING

















EXCEPT WHEN YOU DON'T WANT TO













Danny Datterlang

ODD NUMBERS







DIAGONAL LINES=ENERGY





DIAGONAL LINES = ENERGY



DIAGONAL LINES=ENERGY






HORAZONTAL AND VERTICAL LINES=STABILITY



CURVED LINES ARE SENSUAL





CURVED LINES ARE SENSUAL

STRIVE FOR BALANCE



STRIVE FOR BALANCE



BONUS


ELIMINATE DISTRACTIONS

INITIAL CAPTURE






SPOTS





ELIMINATE DISTRACTIONS





ELIMINATE DISTRACTIONS





PARTING WORDS TO LIVE BY

"Consulting the rules of composition before taking a photograph is like consulting the laws of gravity before going for a walk." - <u>Edward Weston</u>

PARTING WORDS TO LIVE BY

"Of course, there will always be those who look only at technique, who ask 'how', while others of a more curious nature will ask 'why'.

Personally, I have always preferred inspiration to information."

Man Ray

"The more pictures you see, the better you are as a photographer."

Robert Mapplethorpe

PARTING WORDS TO LIVE BY

"Life is like a camera. Just focus on what's important and capture the good times, develop from the negatives and if things don't work out, just take another shot." Unknown