My Passion: Moving Water

© 2024 J. Alan Whiteside


To view my course *Photographing Water*, use the link below: <u>Dallas Camera Club - 2021 Class Material</u>



Introduction










Why Moving Water?






My Reasons for Photographing Moving Water

- Terrific Creative Outlet
- Excellent Technical Challenge
- Captures a Magic that Can't Be Seen
- Compresses the Passage of Time
- Emphasizes the Need to Be Observant
- Variety: No Two Scenes Are the Same
- Great Subject for Expressing Emotions/Feelings




What Do I See in Moving Water?





What I See in Moving Water Motion in Nature





What I See in Moving Water • Motion in Nature

• Forcefulness, Power





- Motion in Nature
- Forcefulness, Power
- Beauty, Delicacy






- Motion in Nature
- Forcefulness, Power
- Beauty, Delicacy
- Erosive Action





- Motion in Nature
- Forcefulness, Power
- Beauty, Delicacy
- Erosive Action
- Speed (or Stealth)







- Motion in Nature
- Forcefulness, Power
- Beauty, Delicacy
- Erosive Action
- Speed (or Stealth)
- Grandeur, Majesty














































Borderline Moving Water Sources?








Borderline Moving Water Sources?





Variety Abounds





Try Different Seasons








Realistic or Abstract Intent?







Realistic





Realistic or Abstract Intent?







Realistic or Abstract Intent?










Include Static Objects in Image?







Include Static Objects in Image?








Include Static Objects in Image?







Main or Supporting Character?








Main Character or Supporting Player?





Main or Supporting Character?








Scale Evident?







Scale Evident?










One Scene, Multiple Versions





Changing Your Viewpoint








Changing Your Viewpoint; Process Differently







Modify the Shutter Speed

Shutter Speed

1" 1/2 1/4 1/8 1/15 1/30 1/60 1/125 1/250 1/500 1/1000 1/2000

-Allows in more light -Longer Exposure -Motion Blur & Camera Shake -Tripod Needed -Allows in less light -Shorter exposure -Freezes Action -Handheld easy

A



Modify the Shutter Speed





(Edits not complete)

1/20th sec

0.8 sec (16 times longer)



Final Thoughts

